

### Heavy Duty - Absolute Encoder AR 62/63

- Single- and Multi turn: Resolution up to 28 Bit
- · Wearless electronic multi turn: contact -and battery less, self-energetic
- 300 N axial and radial load
- 200 g shock resistance/ 20 g vibration resistance
- Submersible: Protection class up to IP69K
- High temperature range: -40 ... +100 °C
- Compact design: 32 mm mounting depth
- Option: Stainless steel housing
- Suitable for maritime applications (DNV GL approved)
- CANopen interface with E1 approval for vehicle application
- Analog interface: absolute measurement over several revolutions; Measuring range in Degrees or number of Revolutions; Current or voltage output



**GENERAL INFORMATION** 

**AR 62** 

















### AR62/63 - THE ROBUST ENCODER FOR ALL ENVIRONMENTAL CONDITIONS!

The special features of the AR62/ 63 not only comprise its particularly rugged enclosure, but also generously dimensioned, rigid ball-bearings. Capable of withstanding even high axial and radial loads on its shaft axis, this encoder type easily achieves a mechanical life of 10 <sup>9</sup> rotations at a permanent radial load of 300 N and simultaneously, an axial load of 300N.

The AR62/ 63 was designed to easily withstands highest accelerations, extreme climatic fluctuations and even underwater operation. In this way, our rugged absolute encoder is ideally suitable for applications in wind farms, marine or utility vehicle applications, as well as for use in presses or wood and stone processing machinery: applications where high resistance to harsh environments and maximum reliability are required at the same time.

The AR62 is electrically compatible with standard industrial drives. Available interfaces are SSI, CANopen and Analog (0 ... 10 V or 4 ... 20 mA).

Single turn resolution is 12 bit, i.e. one revolution (360°) is resolved into 4096 measuring steps. The AR62/63 comes with a breakthrough multiturn technology, that provides a unique set of advantages:

it operates contact less, self energetic, without battery and moving parts. Standard multi turn resolution is 16 Bit.

With an installed depth of only 32 mm, this encoder is the most compact type in its class. Valuable space has been saved - to the benefit of the overall machinery design.

Fields of application that clearly unfold the benefits of ACURO-robust:

- Construction machinery
- Utility vehicles / trucks
- Gantry cranes
- Marine equipment
- Offshore plants
- Wind power plants
- Commercial solar plants
- Food & Beverage Industry
- Filling plants
- Presses
- Your individual application

Specifications subject to change without notice.

| Datasheet created  | © Hengstler GmbH Uhlandstr. 49 D-78554 Aldingen/ Germany | Page |
|--------------------|--|------|
| Version 3 041219TK | E-mail: info@hengstler.com Internet: www.hengstler.com   | 1/8  |

### **APPLICATIONS**



# TECHNICAL DATASHEET Heavy Duty - Absolute Encoder AR 62/63

**TECHNICAL DATA** mechanical

**TECHNICAL DATA** electrical

| Housing diameter                           | 58 mm  |
|--|--|
| Mounting depth                             | 32 mm  |
| Shaft diameter <sup>1</sup>                | 10 mm (Solid shaft)  |
| Flange<br>(Mounting of housing)            | Synchro clamping flange  |
| Protection class shaft input (EN 60529)    | IP67 or IP69K  |
| Protection class housing (EN 60529)        | IP67 or IP69K  |
| Shaft load axial / radial                  | max.: 300 N / 300 N  |
| Max. speed                                 | max. 5.000 rpm<br>Analog: max. 1.500 rpm (continuous), max. 5.000 rpm<br>(short term)  |
| Starting torque typ.                       | ≤ 4,5 Ncm  |
| Moment of inertia                          | 25 gcm²  |
| Vibration resistance<br>(DIN EN 60068-2-6) | 200 m/s <sup>2</sup>   |
| Shock resistance<br>(DIN EN 60068-2-27)    | 2.000 m/s <sup>2</sup> (6 ms)  |
| Operating temperature                      | SSI: -40 °C +100 °C with maritime approval (DNV GL): -40 °C +85 °C CANopen, Analog: -40 °C +85 °C                              |
| Connection                                 | M12 connector, radial Cable radial, PVC Cable radial for maritime approval (halogen-free, flame retardant, self-extinguishing) |

<sup>1 12</sup> mm shaft on request

<sup>&</sup>lt;sup>2</sup> due to cable with maritime approval (DNV GL)

| Supply voltage  | DC 10 - 30V (+10%)<br>Analog: DC 17 - 30 V (+10%)   |
|---|---|
| EMC   | EN 61326-1  |
| Resolution singleturn (interface: SG, SB, OL)                       | 12 Bit  |
| Resolution multiturn <sup>1</sup> (interface: SG, SB, OL)           | 12 Bit, 16 Bit  |
| Analog interface <sup>2</sup> (interface: AV, A4)                   | 010 V (Voltage)<br>4 20 mA (Current)  |
| Resolution Analog Output <sup>2, 3</sup> (interface: AV, A4)        | 12 bit  |
| Measuring range in degrees <sup>2</sup> (interface: AV, A4)         | 90°, 180°, 360°, other on request   |
| Measuring range in revolutions <sup>2</sup> (interface: AV, A4)     | 4, 8, 16 revolutions, other on request  |
| Absolute accuracy   | ±1°   |
| Repeatability   | ±0,2°   |
| Control inputs <sup>2</sup>   | Preset, Direction   |
| <sup>1</sup> other on request<br><sup>2</sup> only analog interface | <sup>3</sup> based on the total measuring range <sup>4</sup> Preset and Direction available for SSI and Analog interface. |

Specifications subject to change without notice.

Preset value: Zero (other on request)

| Datasheet created  | © Hengstler GmbH Uhlandstr. 49 D-78554 Aldingen/ Germany<br>\$\frac{1}{2}\$ +49 74 24 -89 0 Fax +49 74 24 - 89 500 | Page |
|--------------------|--|------|
| Version 3 041219TK | E-mail: info@hengstler.com Internet: www.hengstler.com   | 2/8  |



# Heavy Duty - Absolute Encoder AR 62/63

ELECTRICAL CONNECTIONS SSI

| Color  | PIN (M12, 8 poles) | Signal                 |
|--------|--------------------|------------------------|
| yellow | 6                  | Clock                  |
| pink   | 5                  | Data                   |
| green  | 4                  | Clock                  |
| grey   | 8                  | Data                   |
| white  | 1                  | UB                     |
| brown  | 2                  | 0 V                    |
| red    | 3                  | Preset (set to 0) 1    |
| blue   | 7                  | Direction <sup>1</sup> |
| Screen | Screen             | Screen                 |

<sup>&</sup>lt;sup>1</sup> Preset and Direction high active:

Signal level high:  $\geq$  66% Ub; low:  $\leq$  15% Ub or unconnected

Bounce time preset: >2s

Bounce time direction: < 1 ms (dynamic)

ELECTRICAL CONNECTIONS CANopen

| Color  | Signal      | PIN (M12, 8 poles) | PIN (M12, 5 poles) |
|--------|-------------|--------------------|--------------------|
| yellow | CAN in+     | 6                  | 4                  |
| green  | CAN in-     | 4                  | 5                  |
| pink   | CAN out+    | 5                  | -                  |
| grey   | CAN out-    | 8                  | -                  |
| blue   | CAN GND in  | 7                  | 1                  |
| black* | CAN GND out | 3                  | -                  |
| white  | UB          | 1                  | 2                  |
| brown  | 0 V         | 2                  | 3                  |
| Screen | Screen      | Screen             | Screen             |

<sup>\*</sup>cable color red for extension cable

# ELECTRICAL CONNECTIONS Analog

| Color              | PIN    | Signal                                 |
|--------------------|--------|--|
| pink               | 5      | 0 10 V (Voltage),<br>4 20 mA (Current) |
| blue <sup>2</sup>  | 7      | Direction (change value counting)      |
| grey               | 8      | AGND (Analog ground)                   |
| red <sup>2</sup>   | 3      | Preset (set to 0)                      |
| white              | 1      | UB                                     |
| brown              | 2      | 0 V (connected with AGND)              |
| yellow 1           | 6      |  |
| green <sup>1</sup> | 4      |  |
| Screen             | Screen | Screen                                 |

<sup>&</sup>lt;sup>1</sup> Diagnostic signals only for service purposes. The cable wires have to be isolated.

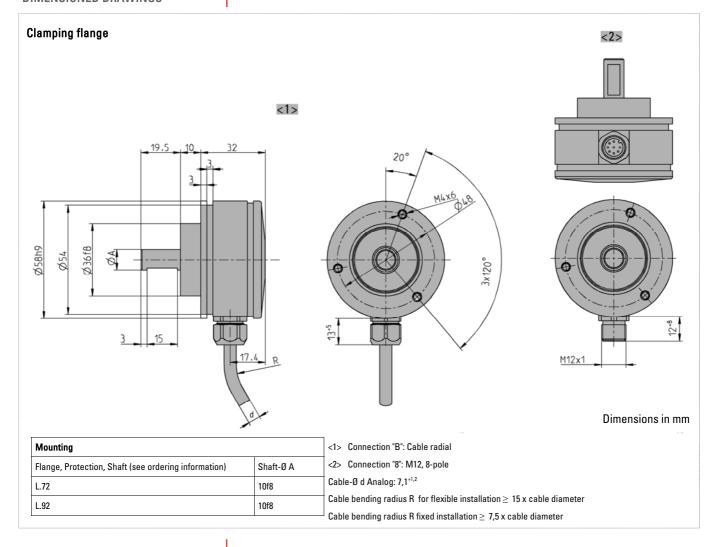
| Datasheet created  | © Hengstler GmbH Uhlandstr. 49 D-78554 Aldingen/ Germany<br>\$\frac{1}{42}\$ \text{ 1.89 0 Fax +49 74 24 - 89 500} | Page |  |
|--------------------|--|------|--|
| Version 3 041219TK | E-mail: info@hengstler.com Internet: www.hengstler.com   | 3/8  |  |

 $<sup>^2</sup>$  Preset and Direction low active : Signal level high  $\leq\,$  DC 2 V



# TECHNICAL DATASHEET Heavy Duty - Absolute Encoder AR 62/63

### **DIMENSIONED DRAWINGS**



| Datasheet created  | © Hengstler GmbH Uhlandstr. 49 D-78554 Aldingen/ Germany  \$\mathbb{\alpha}\$ +49 74 24 -89 0 Fax +49 74 24 - 89 500 |     |  |
|--------------------|--|-----|--|
| Version 3 041219TK | E-mail: info@hengstler.com Internet: www.hengstler.com   | 4/8 |  |



# Heavy Duty - Absolute Encoder AR 62/63

# DIMENSIONED DRAWINGS (continued)

# Square flange \*\* BISS/SS/STA Nopen/Analog: Ø7.1-1.2 R be be bevelene Einsatz R be i fester Verlegung \*\* R for alternating bending R for permanent bending \*\* T5 x Cable diameter \*\* Anschluss/Connection: "B" Kabel radial Cable radial \*\* Cable diameter \*\* Anschluss/Connection: "B" Kabel radial \*\* Anschluss/Connection: "B" Kabel radial \*\* Dimensions in mm

| Datasheet created  | © Hengstler GmbH Uhlandstr. 49 D-78554 Aldingen/ Germany<br>\$\frac{1}{2}\$ +49 74 24 -89 0 Fax +49 74 24 - 89 500 | Page |
|--------------------|--|------|
| Version 3 041219TK | E-mail: info@hengstler.com Internet: www.hengstler.com   | 5/8  |



### Heavy Duty - Absolute Encoder AR 62/63

ORDERING INFORMATION SSI, CANopen

| Type                                     | Measuring range <sup>1</sup>   | Supply voltage | Flange <sup>2</sup> , Protection, Shaft  | Interface <sup>3, 4</sup>                  | Connection <sup>5, 6, 7, 8</sup>  |
|--|--|----------------|--|--|---|
|  |  |                |  |  |   |
| AR62 Aluminum<br>AR63 Stainless<br>Steel | 0012 12 Bit ST 1212 12 Bit MT + 12 Bit ST 1312 13 Bit MT + 12 Bit ST  1612 16 Bit MT + 12 Bit ST | E DC 10 - 30 V | L.72 Synchro clamping,<br>IP67, 10 mm<br>L.92 Synchro clamping,<br>IP69K, 10 mm<br>Q.76 Square, IP67, 9,52 mm<br>Q.96 Square, IP69K, 9,52 mm | OL CANopen<br>SB SSI Binary<br>SG SSI Gray | B Cable radial,<br>standard types<br>F Cable radial with<br>maritime<br>approval (DNV GL)<br>5 M12-connector,<br>5-pole, radial<br>8 M12-connector,<br>8-pole, radial |

<sup>&</sup>lt;sup>1</sup> Other resolution on request.

# ORDERING INFORMATION Analog

| Туре                                     | Measuring range <sup>1, 2</sup>  | Supply voltage | Flange <sup>3</sup> , Protection, Shaft  | Interface                                   | Connection 4,5,8  |
|--|--|----------------|--|---|---|
|  |  |                |  |   |   |
| AR62 Aluminum<br>AR63 Stainless<br>Steel | measuring range in degree: G090 90° G180 180° G360 360° other on request  measuring range in revolutions: U004 4 revolutions U008 8 revolutions U016 16 revolutions other on request | F DC 17 - 30 V | L.72 Synchro clamping,<br>IP67, 10 mm<br>L.92 Synchro clamping,<br>IP69K, 10 mm<br>Q.76 Square, IP67, 9,52 mm<br>Q.96 Square, IP69K, 9,52 mm | AV Analog<br>0 10 V<br>A4 Analog<br>4 20 mA | B Cable radial,<br>standard types<br>F Cable radial with<br>maritime<br>approval (DNV GL)<br>8 M12-connector,<br>8-pole, radial |

<sup>&</sup>lt;sup>1</sup> Coding of the measuring range in degree or revolutions

| Datasheet created  | © Hengstler GmbH Uhlandstr. 49 D-78554 Aldingen/ Germany<br>율 49 74 24 -89 0 Fax +49 74 24 - 89 500 | Page |  |
|--------------------|---|------|--|
| Version 3 041219TK | E-mail: info@hengstler.com Internet: www.hengstler.com  | 6/8  |  |

<sup>&</sup>lt;sup>2</sup> Square flange with stainless housing (AR63) on request.

<sup>&</sup>lt;sup>3</sup> Standard setting CANopen: Bus termination not activated. External bus terminal resistor required.

<sup>&</sup>lt;sup>4</sup> E1 approval only with interface "OL" CANopen available.

<sup>&</sup>lt;sup>5</sup> M12 Connector not available in stainless steel. IP67 and IP69k only guaranteed if mating plug connected correctly.

<sup>&</sup>lt;sup>6</sup> DNV GL approval only with connection "5", "8" or "F" available.

 $<sup>^{7}</sup>$  max. Operating temperature with connection "F": -40 °C ... +85 °C

<sup>&</sup>lt;sup>8</sup> Connection "5" M12-connector 5-pole only available with Interface "OL" CANopen.

<sup>&</sup>lt;sup>2</sup> Measuring Range G360 = 360° similar to former definition 0012 = 12 Bit ST

<sup>&</sup>lt;sup>3</sup> Square flange with stainless housing (AR63) on request.

<sup>&</sup>lt;sup>4</sup> M12 Connector not available in stainless steel. IP67 and IP69k only guaranteed if mating plug connected correctly.

<sup>&</sup>lt;sup>5</sup> DNV GL approval only with connection "5", "8" or "F" available.

<sup>6</sup> max. Operating temperature with connection "F": -40 °C ... +85 °C



# TECHNICAL DATASHEET Heavy Duty - Absolute Encoder AR 62/63

**ORDERING INFORMATION** Selection of cable length

Versions with cable outlet (connection A, B, E or F) are available with various lengths of cable. To order your desired cable length, please add the respective code to the end of your ordering code. For variants with connector on cable end please add cable length code in between. Further cable lengths on request.

| Code         | Cable length |
|--------------|--------------|
| without code | 1,5m         |
| -D0          | 3 m          |
| -F0          | 5 m          |
| -K0          | 10 m         |
| -P0          | 15 m         |
| -U0          | 20 m         |
| -V0          | 25 m         |

Example:

Cable with 3 m length: ... B - D0

Cable with 3 m length and M23 connector, cw: ... B - D0 - I

| Datasheet created  | © Hengstler GmbH Uhlandstr. 49 D-78554 Aldingen/ Germany<br>☎ +49 74 24 -89 0 Fax +49 74 24 - 89 500 | Page |  |
|--------------------|--|------|--|
| Version 3 041219TK | E-mail: info@hengstler.com Internet: www.hengstler.com   | 7/8  |  |



# Heavy Duty - Absolute Encoder AR 62/63

### **OUTPUT SIGNALS**

Measuring range in degrees (>0° to 360°)


Measuring range 360°

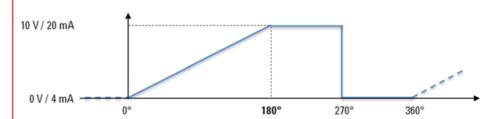
Measuring range 180°

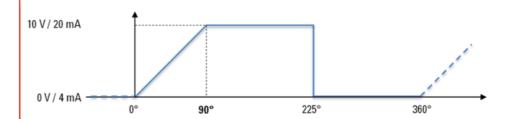
Measuring range 90°

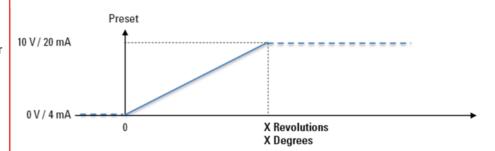
### **OUTPUT SIGNALS**

Measuring range in degrees (>360°) or Measuring range in revolutions









Default Setting: Output signal rotation cw (clockwise) with a view to the shaft.

| Datasheet created  | © Hengstler GmbH Uhlandstr. 49 D-78554 Aldingen/ Germany<br>\$\frac{14}{2}\$ \text{49 74 24 -89 0 Fax +49 74 24 - 89 500} | Page |  |
|--------------------|---|------|--|
| Version 3 041219TK | E-mail: info@hengstler.com Internet: www.hengstler.com  | 8/8  |  |